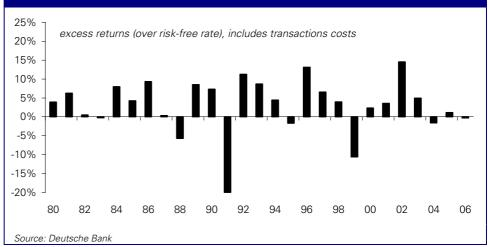
29 March, 2007

Currencies: Momentum Investing

- In this paper, we outline our preferred systematic approach to momentum-based investment in currencies. In earlier research, we had shown that momentum strategies are one of the central sources of returns in currency markets.
- While currency market professionals have always used trend-following strategies, academics have until recently shown less interest in them, not least because such strategies violate the efficient markets hypothesis
- However, academic studies have shown the existence of statistically significant profits based on the trend-following strategies, though since the 1990s, the returns have fallen.
- Explanations for the violation of the efficient markets hypothesis include the existence of irrational investors, the possibility that prices provide information about non-fundamental currency determinants and the existence of temporary market inefficiency.
- The latter should concern investors, however we suggest that macro-economic developments that have resulted in weaker currency trends are the more likely culprit for lower returns, rather than the greater number of trend-followers
- Our momentum strategy ranks G10 currencies by their 12-month change, and buys the top-3 performing currencies and sells the bottom-3 performing currencies. Annual excess returns since 1980 have been 3% with a Sharpe ratio of 0.35. Though returns are lower than other strategies, they are more stable.

Annual Excess Returns of Our Momentum Strategy



IMPORTANT: All prices are those current at the end of the previous trading session unless otherwise indicated. Prices are sourced from local exchanges via Reuters, Bloomberg and other vendors. Data is sourced from Deutsche Bank and subject companies. Deutsche Bank does and seeks to do business with companies covered in its research reports. Thus, investors should be aware that the firm may have a conflict of interest that could affect the objectivity of this report. Investors should consider this report as only a single factor in making their investment decision. Independent, third-party research (IR) on certain companies covered by DBSI's research is available to customers of DBSI in the United States at no cost. Customers can access this IR at http://gm.db.com, or call 1-877-208-6300 to request that a copy of the IR be sent to them. DISCLOSURES AND ANALYST CERTIFICATIONS ARE LOCATED IN APPENDIX 1.

Bilal Hafeez

Managing Director Global Head of FX Strategy +44 20 7547 0354

David Folkerts-Landau Managing Director Global Head of Research

Academics Jump On To the Trend

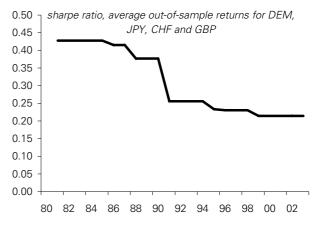
Currency investors have been using some form of trend-following strategies for decades. The most recent surveys indicate that technical analysis is used as much fundamental analysis by currency market as professionals¹. Yet, academics have been reluctant to analyse the phenomena. Indeed, from 1960 to 1994, only 11 academic papers had been written on the subject for currency markets. Since then, 33 papers have been written². Part of this was likely due to the scepticism many academics felt towards technical analysis, as it was in clear violation of the standard efficient market hypothesis, which states that the current price contains all available information, so using past prices should prove to be futile for investors. Of course, most studies have now shown that trendfollowing strategies have been profitable in violation of the standard efficient markets hypothesis. They show that the most statistically significant profits occurred before the 1990s, and then returns appear to have experienced a sharp drop in the early 1990s³ (see second chart).

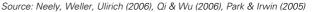
Several explanations have been put forward to explain why trend-following strategies have been profitable (and why profits have fallen since 1990). These include the existence of irrational traders ("noise traders"), the possibility that prices adjust slowly to new information, the possibility that prices provide information about nonfundamental currency determinants and finally the existence of temporary market inefficiency. There is some evidence for each one of these⁴, though the last one is perhaps the most concerning for currency investors.

The Extinction of Trend-Following Returns?

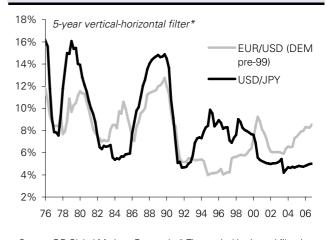
Several factors may alleviate concerns of the possibility that trend-following returns will no longer occur. First, the duration of very high returns in the 1970s and 1980s may perhaps be too long for an inefficiency to have existed. Plus, it would be unclear why other widelyknown strategies, which violate the standard efficient markets hypothesis, such as carry trades, have not shown a decline in returns. Moreover, the decline in trend-following returns did not occur gradually, but instead very rapidly in the early 1990s. Second and perhaps more importantly, the strength of currency trends in the majors showed sharp declines from the early 1990s onwards (particularly USD/JPY, see second chart). That is, the major exchange rates exhibited large and durable trends in the 1970s and 1980s, but the 1990s saw more range-bound markets. It would be unlikely that a greater number of trend-followers in currency markets in the early 1990s resulted in the disappearance of multi-year trends in currency markets. Instead, larger macro-economic developments were the likely cause. These would include the efforts of policymakers to stabilise currencies through the Louvre Accord⁵ finally bearing fruit in the early 1990s, and importantly the marked decline in the volatility of growth and inflation across the G10 world seen since the early 1990s. Looking ahead, the macro environment could well change, and so generate larger trends.

Average Risk-Adjusted Returns of Momentum Trading Rules Tested in Academia





Strength of FX Trends Have Declined From the 1990s



Source: DB Global Markets Research. * The vertical-horizontal filter is a measure of the steepness and smoothness of a trend. The higher the number, the stronger the trend.

¹ Gehrig and Menkhoff (2003), "Technical Analysis in Foreign Exchange – The Workhorse Gains Further Ground."

² Park and Irwin (2006), "What Do We Know About the Profitability of Technical Analysis?"

³ We take an average of out-of-sample Sharpe ratios for different models tested in academia. As we do not have the year-by-year Sharpe ratios for a given model, we assume a constant Shape ratio over the sub-period each model was tested over. Models are taken from Neely, Weller, Ulrich (2006): "The Adaptive Markets Hypothesis: Evidence from the Foreign Exchange Market", Qi and Wu (2006), "Technical Trading-Rule Profitability, Data Snooping and Reality Check: Evidence from the Foreign Exchange Market", Park and Irwin (2005), "A Reality Check on Technical Trading Rule Profits in US Futures Markets"

⁴ Menkhoff and Taylor (2006), "The Obstinate Passion of foreign Exchange Professionals: Technical Analysis",

⁵ A coordinated attempt to stabilize currencies initiated in 1987

Therefore, it would appear that there are grounds to believe that trend-following strategies may well work in the future, particularly if prices continue to show evidence of adjusting slowly to information and of containing non-fundamental currency determinants. The question, then, is what strategy best captures this.

Keeping the Momentum Going

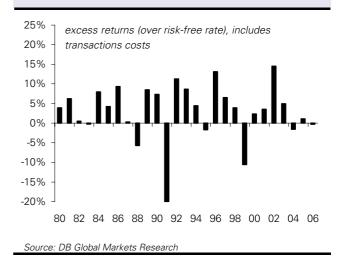
In the literature on trend-following or momentum strategies, approaches have varied from using simple currency returns to moving average cross-over rules to more complex Markov switching models. The essence of all these approaches is that they profit when currencies trend, and that they cover the time horizon over which fundamental models having little forecasting power (that is, over the short- to medium-run). These need to be retained in any strategy. Additionally, switches in signals should be kept to a minimum to reduce transaction costs. Bearing all of these factors in mind, two questions need to be answered: what type of momentum rule should we use (eg a moving average) and which currency pairs should we use?

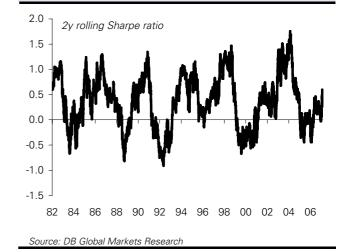
For the rule, we opt for using 12-month changes in spot exchange rates - an even simpler approach than using a moving average cross-over⁶. It has the advantage of minimising the frequency of signal changes, while remaining within the time horizon where trend-following rules are effective. Picking which currency pairs to apply this rule to is more problematic as there would be scope to data mine, and pick crosses that have worked well in the past. However, a ranking of the changes in spot across all G10 currencies would sidestep this issue. Our approach therefore ranks all G10 currencies⁷ by their change over the past 12 months, and then we buy the top-3 performing currencies and we sell the bottom-3 performing currencies. We assess the ranking each month. In this way, the choice of currency pairs is left to the strategy itself.

How Does It Perform?

The strategy delivers an annual excess return of 3% from 1980-2006 with a Sharpe ratio of 0.35 and a maximum peak-to-trough drawdown of 24%. More detailed returns are shown in the charts on the right. Notable aspects of the strategy are the overall stability of returns and the large loss in 1991. The former appears to be due to the longer horizon over which the trend is measured (ie 12-months) and the neutral approach to picking currencies, while the latter was due to a sharp mid-year trend reversal in the US dollar (partly due to recession concerns). On balance, our approach appears to be able to capture profits from any trends that do emerge.







Rolling 2-Year Risk-Adjusted Returns

Summary Statistics of Momentum Strategy

	1980-2006	1990-2006	2000-2006
Excess Returns* Volatility	3.0% 8.7%	2.8% 8.8%	3.5% 7.6%
Sharpe ratio	0.35	0.32	0.46
Max. Drawdown	-24%		

* Includes transaction costs and carry, and excludes legacy Euro currencies, save DEM. Including them, would have raised 1990-2006 returns by 0.3%, but kept other time periods unchanged

Source: DB Global Markets Research

Bilal Hafeez

Bilal.hafeez@db.com

⁶ A longer moving cross-over rule such as a 20-day/200-day one would broadly deliver the same returns as using 12-month changes, but one would need to pick the currency pairs upfont.
⁷ USD, EUR , JPY, CHF, GBP, NOK, SEK, AUD, NZD, CAD. For the pre-1999 period, we exclude legacy euro currencies, except DEM

Appendix 1

Analyst Certification

The views expressed in this report accurately reflect the personal views of the undersigned lead analyst(s). In addition, the undersigned lead analyst(s) has not and will not receive any compensation for providing a specific recommendation or view in this report. [Bilal Hafeez]

Regulatory Disclosures

Disclosures required by United States laws and regulations

See company-specific disclosures above for any of the following disclosures required for covered companies referred to in this report: acting as a financial advisor, manager or co-manager in a pending transaction; 1% or other ownership; compensation for certain services; types of client relationships; managed/comanaged public offerings in prior periods; directorships; market making and/or specialist role.

The firm may trade as principal in the fixed income securities (or in related derivatives) that are the subject of this research report

Additional disclosures required under the laws and regulations of jurisdictions other than the United States

The following disclosures are those required by the jurisdiction indicated, in addition to those already made pursuant to United States laws and regulations.

Analyst compensation: Analysts are paid in part based on the profitability of Deutsche Bank AG and its affiliates, which includes investment banking revenues

Australia: This research, and any access to it, is intended only for "wholesale clients" within the meaning of the Australian Corporations Act.

EU: A general description of how Deutsche Bank AG identifies and manages conflicts of interest in Europe is contained in our public facing policy for managing conflicts of interest in connection with investment research.

Germany: See company-specific disclosures above for (i) any net short position, (ii) any trading positions (iii) holdings of five percent or more of the share capital. In order to prevent or deal with conflicts of interests Deutsche Bank AG has implemented the necessary organisational procedures to comply with legal requirements and regulatory decrees. Adherence to these procedures is monitored by the Compliance-Department.

Hong Kong: See http://gm.db.com for company-specific disclosures required under Hong Kong regulations in connection with this research report. Disclosure #5 includes an associate of the research analyst. Disclosure #6, satisfies the disclosure of financial interests for the purposes of paragraph 16.5(a) of the SFC's Code of Conduct (the "Code"). The 1% or more interests is calculated as of the previous month end. Disclosures #7 and #8 combined satisfy the SFC requirement under paragraph 16.5(d) of the Code to disclose an investment banking relationship.

Japan: See company-specific disclosures as to any applicable disclosures required by Japanese stock exchanges, the Japanese Securities Dealers Association or the Japanese Securities Finance Company.

Russia: The information, interpretation and opinions submitted herein are not in the context of, and do not constitute, any appraisal or evaluation activity requiring a licence in the Russian Federation.

South Africa: Publisher: Deutsche Securities (Pty) Ltd, 3 Exchange Square, 87 Maude Street, Sandton, 2196, South Africa. Author: As referred to on the front cover. All rights reserved. When quoting, please cite Deutsche Securities Research as the source.

Turkey: The information, interpretation and advice submitted herein are not in the context of an investment consultancy service. Investment consultancy services are provided by brokerage firms, portfolio management companies and banks that are not authorized to accept deposits through an investment consultancy agreement to be entered into such corporations and their clients. The interpretation and advices herein are submitted on the basis of personal opinion of the relevant interpreters and consultants. Such opinion may not fit your financial situation and your profit/risk preferences. Accordingly, investment decisions solely based on the information herein may not result in expected outcomes.

United Kingdom: Persons who would be categorized as private customers in the United Kingdom, as such term is defined in the rules of the Financial Services Authority, should read this research in conjunction with prior Deutsche Bank AG research on the companies which are the subject of this research.

receive their electronic

printed version.

publication on average 1-2

working days earlier than the

any other product via email please contact your usual Deutsche Bank representative.

Publication Address: Winchester House 1 Great Winchester Street London EC2N 2DB

United Kingdom +44 20 7545 8000

Internet: http://gmr.db.com Ask your usual contact for a username and password.

If you would like to receive this or

Deutsche Bank

Deutsche Bank Global Markets Research

David Folkerts-Landau Managing Director Global Head of Research

COO/Regional Management	Global Company Research	Global Fixed Income Strategies & Economics	Global Equity Strategies & Quantitative Methods
Ross Jobber	Guy Ashton,	Marcel Cassard,	Stuart Parkinson
Chief Operating Officer	Head of Global Company Research	Head of Global Fixed Income Strategies & Economics	Head of Global Equity Strategies & Quantitative Methods
Regional Management			
Pascal Costantini	Andreas Neubauer	Michael Spencer	Karen Weaver
Regional Head Europe	Regional Head Germany	Regional Head Asia Pacific	Regional Head North America
Principal Locations			
Deutsche Bank AG London 1 Great Winchester Street London EC2N 2DB Tel: (44) 20 7545 8000 Fax: (44) 20 7545 6155	Deutsche Bank AG New York 60 Wall Street New York, NY 10005 United States of America Tel: (1) 212 250 2500	Deutsche Bank AG Hong Kong Cheung Kong Center, 2 Queen's Road Central China Tel: 852) 2203 8888 Fax: (852) 2203 7300	Deutsche Bank AG Japan Sanno Park Tower, 2-11-1 Nagatacho Chiyoda-ku, Tokyo 100-6171 Tel: (81) 3 5156 6701 Fax: (81) 3 5156 6700
Deutsche Bank AG Frankfurt Grosse Gallusstrasse 10-14 Frankfurt am Main 60311 Germany Tel: (49) 69 910 00 Fax: (49) 69 910 34225	Deutsche Bank AG Boston 225 Franklin Street Boston MA 02110 United States of America Tel: (1) 617 217 6100 Fax: (1) 617 217 6200	Deutsche Bank AG Singapore 5 Temasek Boulevard Suntec Tower Five Singapore 038985 Tel: (65) 6423 8001 Fax: (65) 6883 1615	Deutsche Bank AG Australia Deutsche Bank Place, Level 16 Corner of Hunter & Phillip Streets Sydney NSW 2000 Tel: (61) 2 8258 1234 Fax: (61) 2 8258 1400

The information and opinions in this report were prepared by Deutsche Bank AG or one of its affiliates (collectively "Deutsche Bank"). The information herein is believed by Deutsche Bank to be reliable and has been obtained from public sources believed to be reliable. With the exception of information about Deutsche Bank, Deutsche Bank makes no representation as to the accuracy or completeness of such information

This published research report may be considered by Deutsche Bank when Deutsche Bank is deciding to buy or sell proprietary positions in the securities mentioned in this report.

For select companies, Deutsche Bank equity research analysts may identify shorter-term opportunities that are consistent or inconsistent with Deutsche Bank's existing, longer-term Buy or Sell recommendations. This information is made available on the SOLAR stock list, which can be found at http://gm.db.com.

also engage in securities transactions in a manner inconsistent with this research report and with respect to securities covered by this report, will sell to or buy from customers on a principal basis. Disclosures of conflicts of interest, if any, are discussed at the end of the text of this report or on the Deutsche Bank website at http://gm.db.com. Deutsche Bank may trade for its own account as a result of the short term trading suggestions of analysts and may

Opinions, estimates and projections in this report constitute the current judgement of the author as of the date of this report. They do not necessarily reflect the opinions of Deutsche Bank and are subject to change without notice. Deutsche Bank has no obligation to update, modify or amend this report or to otherwise notify a reader thereof in the event that any matter stated herein, or any opinion, projection, forecast or estimate set forth herein, changes or subsequently becomes inaccurate, except if research on the subject company is withdrawn. Prices and availability of financial instruments also are subject to change without notice. This report is provided for informational purposes only. It is not to be construed as an offer to buy or sell or a solicitation of an offer to buy or sell any financial instruments or to participate in any particular trading strategy in any jurisdiction or as an advertisement of any financial instruments

The financial instruments discussed in this report may not be suitable for all investors and investors must make their own investment decisions using their own independent advisors as they believe necessary and based upon their specific financial situations and investment objectives. If a financial instrument is denominated in a currency other than an investor's currency, a change in exchange rates may adversely affect the price or value of, or the income derived from, the financial instrument, and such investor effectively assumes currency risk. In addition, income from an investment may fluctuate and the price or value of financial instruments described in this report, either directly or indirectly, may rise or fall. Furthermore, past performance is not necessarily indicative of future results.

Unless governing law provides otherwise, all transactions should be executed through the Deutsche Bank entity in the investor's home jurisdiction . In the U.S. this report is approved and/or distributed by Deutsche Bank Securities Inc., a member of the NYSE, the NASD, NFA and SIPC. In Germany this report is approved and/or communicated by Deutsche Bank AG Frankfurt authorised by Bundesanstalt für Finanzdienstleistungsaufsicht. In the United Kingdom this report is approved and/or communicated by Deutsche Bank AG, Frankfurt authorised by Deutsche Bank AG London, a member of the London Stock Exchange and regulated by the Finanzial Services Authority for the conduct of investment business in the UK and authorised by Bundesanstalt für Finanzdienstleistungsaufsicht. In Hom Kong by Deutsche Bank AG, Hong Kong Branch, in Korea by Deutsche Securities Korea Co. and in Singapore by Deutsche Bank AG, Singapore Branch. In Japan this report is approved and/or distributed by Deutsche Securities Inc. The information contained in this report does not constitute the provision of investment advice. In Australia, retail clients should obtain a copy of a Product Disclosure Statement (PDS) relating to any financial product referred to in this report and consider the PDS before making any decision about whether to acquire the product. Deutsche Bank AG Johannesburg is incorporated in the Federal Republic of Germany (Branch Register Number in South Africa: 1998/003298/10) Additional information relative to securities, other financial products or issuers discussed in this report is available upon request. This report may not be reproduced, distributed or published by any person for any purpose without Deutsche Bank's prior written consent. Please cite source when quoting.

Copyright © 2007 Deutsche Bank AG

01/2007